
Cross Stitch Pattern: Noel, a Festive Image to Embroider for the Holidays

As the holiday season approaches, many people look for ways to decorate their homes with festive and meaningful symbols. Cross stitch, a traditional form of embroidery, is a popular choice for creating holiday decorations. One popular cross stitch pattern is Noel, a French word that means "Christmas." This pattern can be used to create a beautiful and timeless decoration for the home.

Materials

To create a cross stitch pattern of Noel, you will need the following materials:



Cross Stitch Pattern Noel

★ ★ ★ ★ ★ 5 out of 5 Language : English File size : 3190 KB



- White Aida cloth (14-count or 16-count)
- Red, green, and gold embroidery floss
- A cross stitch needle
- A pair of scissors

A hoop (optional)

Instructions

To create the cross stitch pattern of Noel, follow these instructions:

1.

Begin by centering the Aida cloth in the hoop. If you are not using a hoop, fold the edges of the Aida cloth over to create a border around the design.

2.

Thread the needle with red embroidery floss. Start by stitching the letter "N" in the center of the Aida cloth. The letter "N" should be 4 stitches wide and 5 stitches high.

3.

Next, stitch the letter "O" to the right of the letter "N." The letter "O" should be 4 stitches wide and 5 stitches high.

4.

Stitch the letter "E" to the right of the letter "O." The letter "E" should be 3 stitches wide and 5 stitches high.

5.

Stitch the letter "L" to the right of the letter "E." The letter "L" should be 4 stitches wide and 5 stitches high.

Once you have stitched the word "Noel," you can add additional embellishments to the design. For example, you could stitch a border around the word, or you could add holly leaves and berries.


7.

When you are finished stitching the design, remove it from the hoop and trim the excess Aida cloth. You can then frame the design or use it to create a holiday decoration.

Tips

- If you are new to cross stitch, it is helpful to start with a small design.
 The Noel pattern is a good choice for beginners because it is relatively small and simple to stitch.
- Be sure to use sharp needles when cross stitching. This will help you to avoid snagging the Aida cloth.
- If you make a mistake, don't worry! Simply pull out the stitches and start over.
- Have fun with your cross stitch project! Cross stitch is a great way to relax and create something beautiful.


The Noel cross stitch pattern is a beautiful and timeless way to celebrate the holiday season. This pattern is easy to stitch, even for beginners. With a little time and effort, you can create a beautiful cross stitch decoration that will be treasured for years to come.



Cross Stitch Pattern Noel

★ ★ ★ ★ ★ 5 out of 5 Language : English File size : 3190 KB





Unveiling the True Meaning of Enough: A Comprehensive Guide to Fulfillment and Contentment

: In the relentless pursuit of progress and acquisition, the question of "enough" often lingers in our minds. We strive for more, acquire possessions, and seek...



Liberal Self-Determination in a World of Migration: Exploring the Challenges and Opportunities of Globalization

In an increasingly interconnected world, the concept of self-determination has become both more complex and more contested. The free...