
### **Teach Your Dog Welsh Eigel Wiese: A Comprehensive Guide**





#### Teach your Dog Welsh by Eigel Wiese

Language : English
File size : 6179 KB
Text-to-Speech : Enabled
Screen Boader : Supports

**★** ★ ★ ★ 4.6 out of 5

Screen Reader : Supported Enhanced typesetting : Enabled Print length : 110 pages Lending : Enabled



Welsh Eigel Wiese is a traditional Welsh dance that is often performed by dogs. It is a graceful and elegant dance that can be a lot of fun for both dogs and their owners. If you are interested in teaching your dog Welsh Eigel Wiese, this guide will provide you with everything you need to know.

#### **Step-by-Step Instructions**

To teach your dog Welsh Eigel Wiese, you will need to follow these steps:

- Start by teaching your dog the basic obedience commands. This
  includes commands such as sit, stay, come, and heel. These
  commands will help you to control your dog and keep them safe while
  they are learning the dance.
- 2. Once your dog has mastered the basic obedience commands, you can start teaching them the Welsh Eigel Wiese. Begin by teaching them the basic steps of the dance. The basic steps are as follows:
- Start with your dog in the sit position.
- Say the command "Welsh Eigel Wiese" and gently lift your dog's front paws off the ground.
- Move your dog's front paws in a figure-eight pattern.
- Lower your dog's front paws to the ground and say the command "release."

- Once your dog has mastered the basic steps, you can start teaching them the more advanced steps. These steps include turns, spins, and jumps. You can also add your own personal flair to the dance.
- Practice the dance with your dog regularly. The more you practice,
   the better your dog will become at it. Be patient and have fun!

#### **Tips for Teaching Your Dog Welsh Eigel Wiese**

Here are a few tips for teaching your dog Welsh Eigel Wiese:

\* Be patient and positive. It may take some time for your dog to learn the dance. \* Use treats to reward your dog for good behavior. \* Keep the training sessions short and sweet. \* Make sure that your dog is having fun. \* Don't get discouraged if your dog makes mistakes. Just be patient and

#### **Troubleshooting**


keep practicing.

If you are having trouble teaching your dog Welsh Eigel Wiese, there are a few things that you can do:

\* Make sure that your dog has mastered the basic obedience commands. This is essential for controlling your dog and keeping them safe while they are learning the dance. \* Break down the dance into smaller steps. This will make it easier for your dog to learn. \* Practice the dance regularly. The more you practice, the better your dog will become at it. \* Get help from a professional dog trainer. A professional dog trainer can help you to troubleshoot any problems that you are having.

Teaching your dog Welsh Eigel Wiese can be a lot of fun for both dogs and their owners. With patience and practice, you and your dog can master this

#### engaging activity. So what are you waiting for? Get started today!



#### Teach your Dog Welsh by Eigel Wiese

4.6 out of 5

Language : English

File size : 6179 KB

Text-to-Speech : Enabled


Screen Reader : Supported

Enhanced typesetting : Enabled

Print length : 110 pages


Lending : Enabled





## Unveiling the True Meaning of Enough: A Comprehensive Guide to Fulfillment and Contentment

: In the relentless pursuit of progress and acquisition, the question of " enough " often lingers in our minds. We strive for more, acquire possessions, and seek...



# Liberal Self-Determination in a World of Migration: Exploring the Challenges and Opportunities of Globalization

In an increasingly interconnected world, the concept of self-determination has become both more complex and more contested. The free...