Ways to Play Percussion Instruments: A Comprehensive Guide

The world of percussion instruments is a vast and captivating one, encompassing a diverse range of instruments that produce sound through striking, shaking, or scraping. From the thunderous roar of a bass drum to the delicate shimmer of a tambourine, percussion instruments have the power to enhance any musical composition with their rhythmic drive and expressive potential.



Fundamental Techniques For Beginner: Ways To Play Percussion Instruments: Percussion Instruments In The Young Person'S Guide by Margot Starbuck

★★★★★ 4.4 out of 5

Language : English

File size : 5093 KB

Text-to-Speech : Enabled

Enhanced typesetting : Enabled

Lending : Enabled

Screen Reader : Supported

Print length : 208 pages



Playing percussion instruments is a skill that requires a combination of technique, creativity, and passion. Whether you're a novice drummer or an experienced percussionist, there's always something new to learn and explore. This comprehensive guide delves into the various ways to play percussion instruments, providing insights and tips for beginners and seasoned musicians alike.

Hand Drumming: The Foundation of Percussion

Hand drumming is the most basic and intuitive form of percussion playing. It involves using your hands to strike a drum head, creating a wide range of sounds depending on the technique and the type of drum. Common hand drumming techniques include:

- Open-handed playing: Using your open palms to strike the drum, producing a full and resonant sound.
- Closed-handed playing: Using your clenched fists to strike the drum, creating a more percussive and articulate sound.
- Finger rolls: Rolling your fingers across the drum head, creating a rapid and continuous sound.
- Rimshots: Striking the rim of the drum with the side of your hand, producing a sharp and metallic sound.

Mallets: Precision and Control

Mallets are percussive instruments that are played by striking a drum or other surface with a padded or weighted stick. Mallet percussion requires a different approach compared to hand drumming, emphasizing precision and control.

Common mallet percussion techniques include:

- Single stroking: Using a single mallet to strike the drum or surface, creating a clear and defined sound.
- Double stroking: Using two mallets to strike the drum or surface in rapid succession, creating a more complex and rhythmic sound.

- Rolls: Using two mallets to create a continuous and flowing sound.
- **Trills:** Striking the drum or surface with one mallet while quickly alternating the other, creating a vibrant and tremolo-like effect.

Shakers and Scrapers: Creating Rhythmic Effects

Shakers and scrapers are percussion instruments that produce sound through shaking or scraping a surface. These instruments are often used to create rhythmic effects and add texture to a musical composition.

Common shaker and scraper techniques include:

- Shaking: Holding the shaker and shaking it back and forth or side to side, creating a rhythmic rattling sound.
- Scraping: Using a scraper, such as a guiro or claves, to scrape a surface, creating a percussive and rhythmic sound.
- Combining techniques: Combining shaking and scraping to create complex and dynamic rhythmic patterns.

Electronic Percussion: Modern Explorations

Electronic percussion instruments use electronic circuitry to produce and manipulate sound, offering a wide range of creative possibilities. Electronic percussion can mimic traditional percussion sounds or create entirely new and experimental sounds.


Common electronic percussion techniques include:

 Triggering: Using a drum pad or other trigger device to activate a sound sample or synthesizer.

- Sequencing: Programming a sequence of sounds and rhythms using a sequencer.
- Looping: Creating a repetitive loop of sound, which can be manipulated and layered to create complex rhythmic patterns.
- Sampling: Recording and manipulating audio samples to create new and innovative percussion sounds.

Playing percussion instruments is an art form that encompasses a diverse range of techniques and approaches. Whether you're a beginner looking to explore the basics or a seasoned musician seeking to expand your skills, there's always something new to learn in the world of percussion.

By mastering the techniques outlined in this guide, you'll be well-equipped to unlock the full potential of percussion instruments and create captivating rhythms, melodies, and sound effects. So grab your drumsticks, mallets, shakers, or electronic gear, and embark on a rhythmic adventure that will inspire your musical creativity and ignite your passion for percussion.



Fundamental Techniques For Beginner: Ways To Play Percussion Instruments: Percussion Instruments In The Young Person'S Guide by Margot Starbuck

★★★★ 4.4 out of 5

Language : English

File size : 5093 KB


Text-to-Speech : Enabled

Enhanced typesetting : Enabled

Lending : Enabled


Screen Reader : Supported

Print length : 208 pages



Unveiling the True Meaning of Enough: A Comprehensive Guide to Fulfillment and Contentment

: In the relentless pursuit of progress and acquisition, the question of " enough " often lingers in our minds. We strive for more, acquire possessions, and seek...



Liberal Self-Determination in a World of Migration: Exploring the Challenges and Opportunities of Globalization

In an increasingly interconnected world, the concept of self-determination has become both more complex and more contested. The free...